

MARCH 2014

NEVADA MINING INDUSTRY

SUMMARY OF EMPLOYMENT AND WAGES



Applied Analysis was retained by the Nevada Mining Association (the "NVMA") to review and analyze the economic impacts associated with mining operations in Nevada as well as the mining industry more generally. This brief summarizes mining employment and wages in the state. In 2013, there were 12,000 metal ore mining employees in Nevada. While mining employment comprises just 1.0 percent of the state total, the sector pays an average weekly wage higher than any super sector and total annual wages of over \$1.0 billion.

APPLIED ANALYSIS

Average Weekly Wages

Metal Ore Mining vs. Top Private Sectors

Metal Ore Mining	\$1,678
Information	\$1,095
Financial Activities	\$1,039
Professional and Business Services	\$1,025
Manufacturing	\$1,011

Source: Nevada Department of Employment, Training and Rehabilitation (Q3 2013)

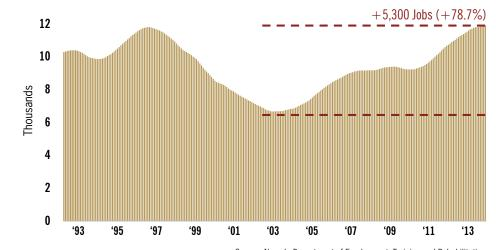
METAL ORE MINING ACCOUNTS FOR JUST

1.0 PERCENT OF NEVADA'S EMPLOYMENT,
BUT IT HAS BEEN ONE OF THE FASTEST GROWING
SECTORS OVER THE PAST TEN YEARS AND
ACCOUNTED FOR 6.3 PERCENT OF TOTAL
EMPLOYMENT GROWTH DURING THE PERIOD.

Mining Employment in Nevada

Trailing 12-Month Average

Employment within Nevada's metal ore mining industry has been increasing steadily since the low reached in 2003. Since then, the sector has added roughly 5,300 jobs (+78.7 percent).



Source: Nevada Department of Employment, Training and Rehabilitation

Nevada Mining vs. Total Employment

10-Year Growth

Over the past ten years, Nevada metal ore mining employment has increased by more than 75 percent, while total employment in the state has increased by just 7 percent.

- Metal Ore Mining
- Nevada Nonfarm Employment



Source: Nevada Department of Employment, Training and Rehabilitation

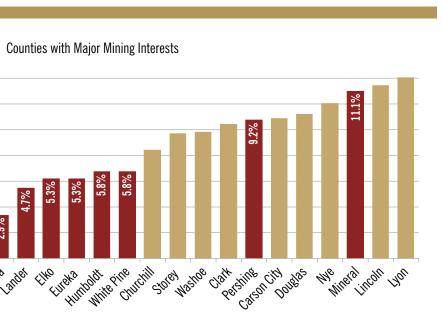
MARCH 2014

NEVADA MINING INDUSTRY SUMMARY OF EMPLOYMENT AND WAGES

Unemployment Rate Comparison

Nevada Counties

Counties with major mining interests boast the six lowest unemployment rates in Nevada, including Esmeralda at a statewide low of 2.9 percent.

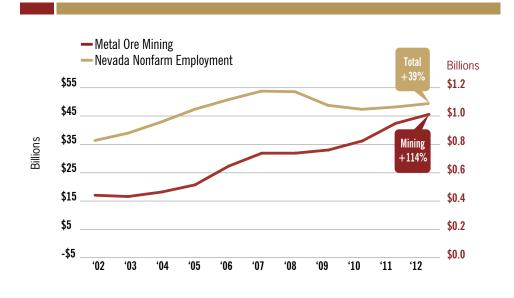


Source: U.S. Bureau of Labor Statistics and Applied Analysis, December 2013

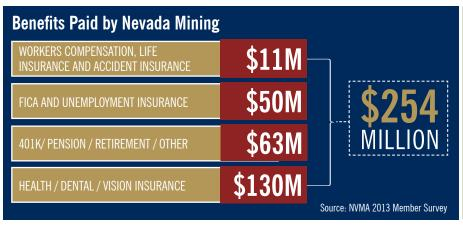
Nevada Mining vs. Total Salaries And Wages

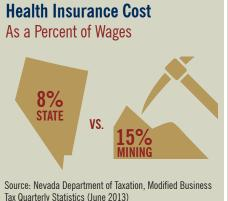
10-Year Growth

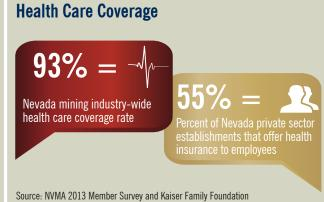
Nevada mining salaries and wages have grown 114 percent in the past 10 years, far exceeding the average 39-percent growth seen in all industries statewide.



Source: Nevada Department of Employment, Training and Rehabilitation







METHODOLOGY This research brief utilized the best available data to summarize mining employment and wages in Nevada. Data generally covers calendar year 2013, with some data reported for 2012. It relies heavily on data reported by third-party data providers; and, although we have no reason to doubt the accuracy of these data, they have not been subjected to any auditing or review procedures by AA. Data was obtained from the Nevada Mining Association 2013 Member Survey, the Nevada Department of Employment, Training and Rehabilitation, the United States Bureau of Labor Statistics, the Nevada Department of Taxation and Kaiser Family Foundation.

